## Folding paper stars

Instructions No. 2895

JJJJ Difficulty: Beginner

O Working time: 2 Hours


In our instructions, we show you a beautiful **folding star** that is only folded and then put together. You don't need any glue. The stars can be hung up and decorate your home. Also a great gift idea!



## Folding instructions for the stars:


Take the **paper** of your choice and fold it according to our**folding instructions**:




























For the loop, punch a hole in the star with the hole punch and pull the perion thread through.

## Article information:



Register now >

